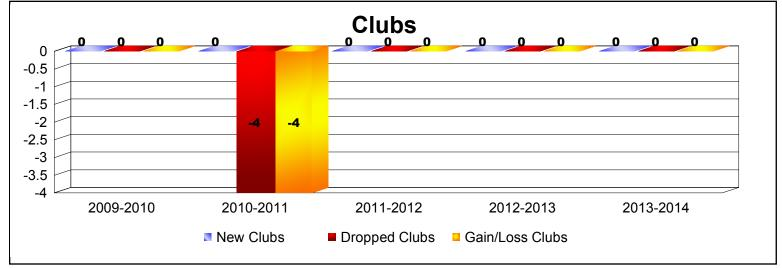
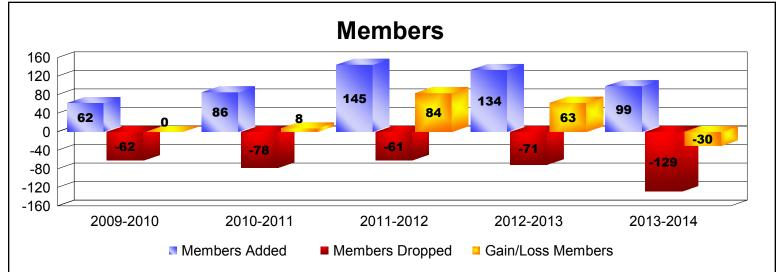
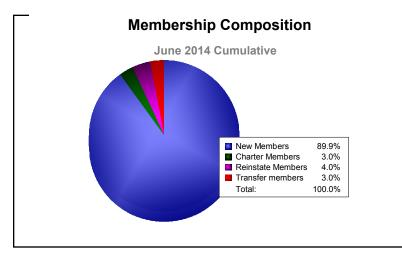
District J 1

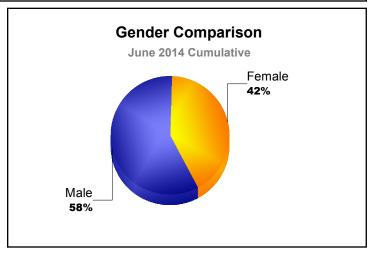
As of June 2014 Cumulative

Year	New Clubs	Dropped Clubs	Gain/ Loss Clubs	New Members	Charter Members	Reinstate Members	Transfer Members	Total Member Added	Total Members Dropped	Gain/ Loss Members
2009-2010	0	0	0	48	0	5	9	62	-62	0
2010-2011	0	-4	-4	81	0	1	4	86	-78	8
2011-2012	0	0	0	141	0	1	3	145	-61	84
2012-2013	0	0	0	131	0	1	2	134	-71	63
2013-2014	0	0	0	89	3	4	3	99	-129	-30
Average	0	-1	-1	98	1	2	4	105	-80	25









MBR0065 Page 1 of 1 9/2/2014 12:32:37PM